# **ExD Series "The Hawk" High Efficiency Centrifugal Pump**

When the efficiency of the pump is most important, our ExD Series will meet your requirements with ease!

#### Applications:

- CIP
- · fluid transfer
- filling

#### Materials:

- pump casing, front cover, stub shaft: 316L stainless steel
- impeller: CF3M (316L) stainless steel
- rotary seal: silicon carbide, tungsten carbide or carbon
- stationary seal: silicon carbide, ceramic or tungsten carbon
- · elastomers: buna, EPDM, FKM or silicone
- non-product contact componenets: 304 stainless steel
- finish: 32<sub>R</sub>a sanitary finish
- · connections: clamp
- other finishes and connections available, contact Dixon Sanitary

#### Motors:

- standard NEMA TENV/TEFC C-face electric motors
- optional enclosures: washdown, explosion proof, premium efficiency, general purpose and severe duty

#### Approval:

· 3A certified

#### Features:

- set and forget by simply setting the U.S. Patent Pending shaft sleeve with no gapping of the impeller required, even after a seal change
- casing, front cover, and impeller: machined from heavy duty forgings and precision castings
- nut-less impeller and leak detection port mean cleaner design and less parts
- modular adapter and U.S. Patent Pending shaft design gives increased flexibility and reduces purchase cost of parts when changing motor frames
- accommodates BC/BP-Series DG single mechanical stationary and rotary seals efficient impeller and casing design with tight internal clearances and smooth geometric transitions enable gentle product handling
- unique stub shaft leak chamber allows for immediate external identification of soft seal wear
- unique adapter slots make pump discharge easily adjustable from 90° to 180° without any disassembly of the casing or front cover
- · compact and maintenance friendly adapter guard
- external casing flats for easy casing drain addition
- adjustable leg kit (optional)











# **Dixon Sanitary**

## Service

### **In-House Application Engineering Services**

- pump sizing and selection
- troubleshooting support
- CAD drawings and 3D models







# **Solutions**

### **In-House Fabrication Services**

- · custom engineered packages
- designed and assembled in the USA
- · many cart and leg kit options available



# Selection

#### **In-House Fabrication Services**

- · large inventory of pumps and parts
- · all stock items can ship within 1-2 days
- most motor-pump assemblies ship within 1 week

Take advantage of all these services by calling Dixon Sanitary Engineering Department or email sanitarysales@dixonvalve.com.

# **ExD Series "The Hawk" High Efficiency Centrifugal Pumps...**



- Modular Design
   Two piece adapter and
   U.S. Patent Pending
   shaft sleeve design give
   increased parts flexibility
   and reduce purchase cost
   of parts when changing
   motor size.
- 316L Stainless Steel
   All product contact components are standard 316L stainless steel and polished to 32Ra surface finish to meet 3A requirements.
- 100% CIPable
   Pump can be effectively cleaned in place without disassembly and removal of components.
- Sturdy Construction
   Pump casing, impeller and front cover are machined from solid forgings and precision castings for added durability and performance.

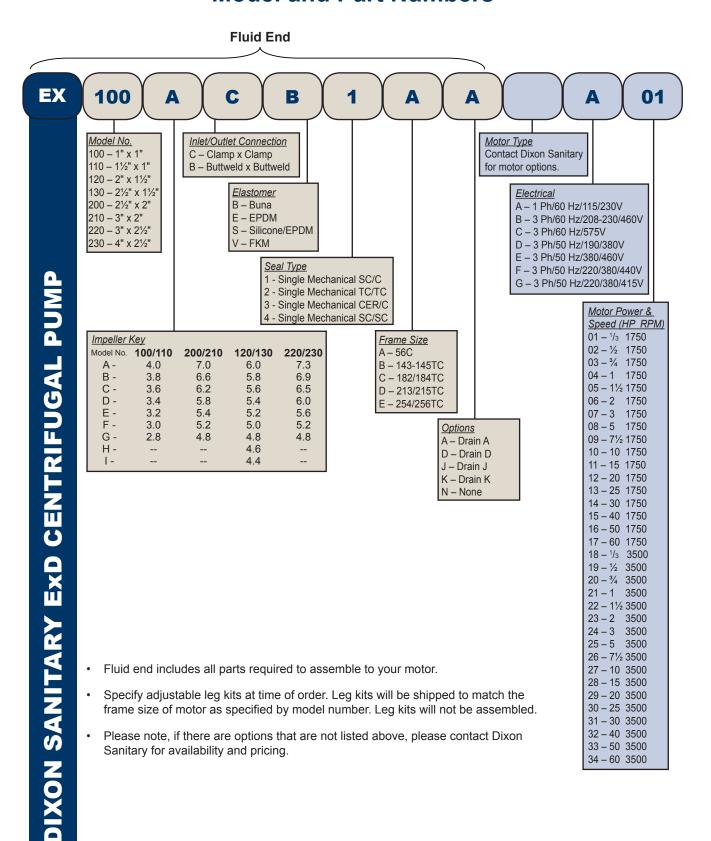
# Fitted with a variety of features and options to ensure the best performance will be achieved for your specific application.



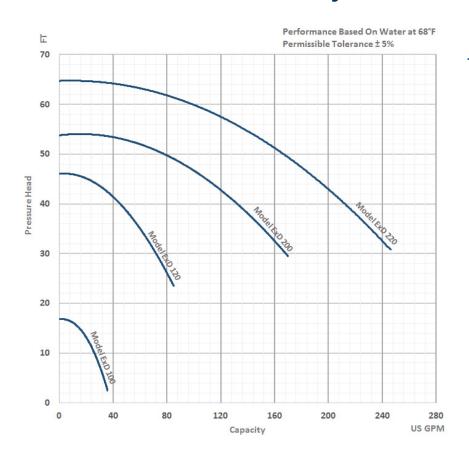


- Premium Performance
   Efficient impeller and
   casing design with tight
   internal clearances
   and smooth geometric
   transitions enable gentle
   product handling and
   increased performance.
- Modular Seal
   Designed to be able to accommodate Dixon's BC-Series DG single mechanical stationary and rotational seals.
- Slotted Adapter
   Unique 105° slots in
   adapter face make
   discharge port easily
   adjustable from vertical port
   orientation to horizontal
   without disassembly of the
   casing or front cover.
- Certification
   Pump is designed to meet hygienic design requirements and holds 3A sanitary standards certification.

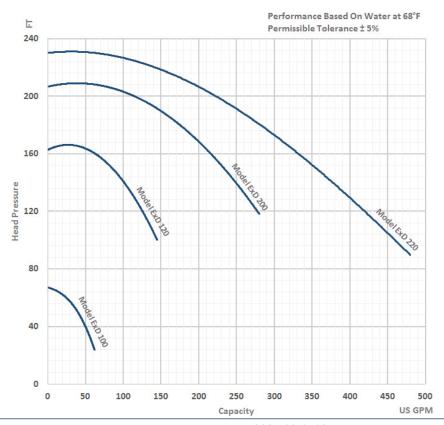
# **Model and Part Numbers**



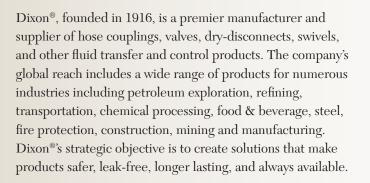
# **ExD Series Family of Curves**



1750 RPM



3500 RPM





# **Dixon Sanitary**

N25 W23040 Paul Road, Pewaukee, WI 53072 Fax: 800.789.4046

sanitarysales@dixonvalve.com

For complete catalog and literature downloads go to dixonvalve.com











EXDPUMP1017